


Cisco Zero Trust

Řízení přístupů uživatelů a zařízení do sítě

Andrej Jeleník

Systems Engineer, Cisco ČR



Complementary security approaches



Threat-Centric

Basic security maturity to prevent attacks via an intelligence-based policy – then detect, investigate, and remediate

Dynamic Context

Trust-Centric

Good security practice to verify before granting access via a identity-based policy – for any user, any device, any app, in any location

Three pillars of Zero Trust







Zero-trust people

Authenticate users and continuously monitor and govern their access and privileges. Secure users as they interact with the internet.

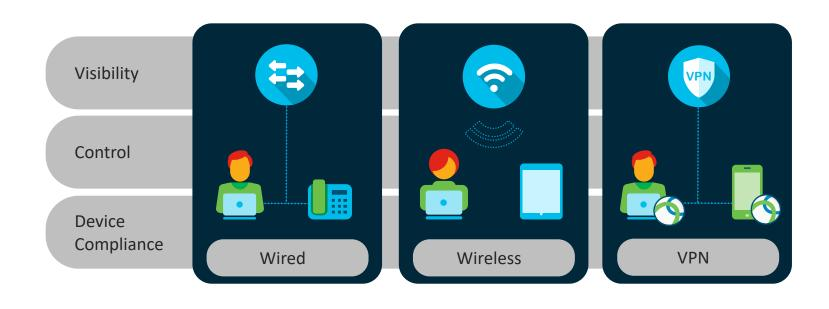
Zero-trust workloads

Enforce controls across the entire app stack, especially connections between containers or hypervisors in the public cloud.

Zero-trust data

Secure and manage data, categorise and develop data classification schemas, and encrypt data both at rest and in transit.

Smaller, more frequent, context-based decisions with **Identity Services Engine** (ISE)



Cisco ISE Overview

Cisco Identity Services Engine (ISE) is an industry leading, Network Access Control and Policy Enforcement platform, that lets you:



See

Users, endpoints and applications



Secure

By controlling network access and segmentation



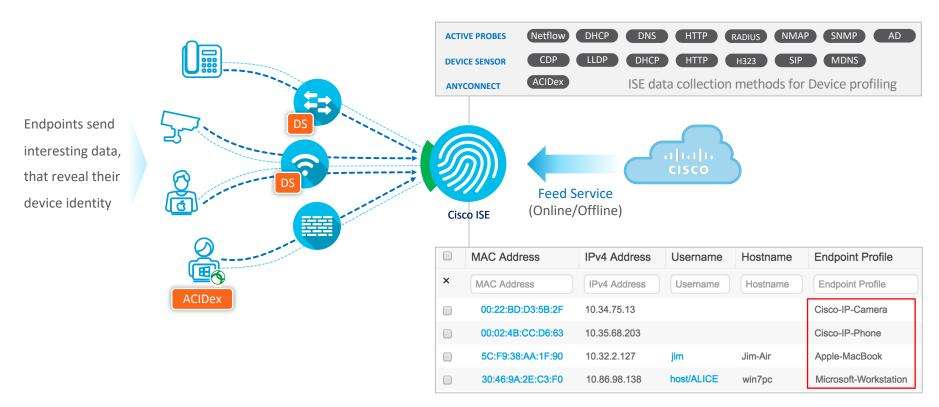
Share

Context with partners for enhanced operations

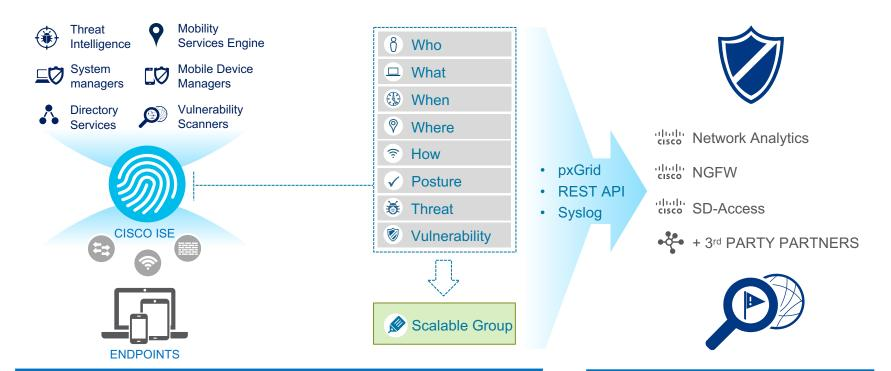


Visibility

The profiling service in Cisco ISE identifies the devices that connect to your network



Context Build, Summarize, Exchange



Visibility and Access Control

ISE builds context and applies access control restrictions to users and devices

Context Reuse

by eco-system partners for analysis & control

External Services

Eco system partnership to enrich, exchange context and enact

Context to Partner

Cisco

ISE

Eco-Partner

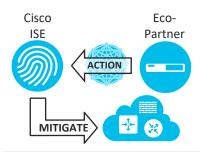
ISE makes Customer IT Platforms User/Identity, Device and Network Aware

Enrich ISE Context



Enrich ISE context. Make ISE a better Policy Enforcement Platform

Threat Mitigation



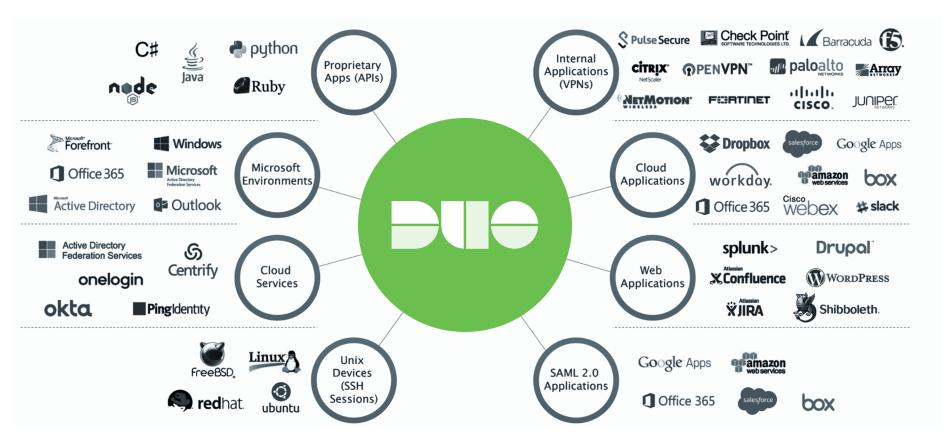
Enforce dynamic policies in to the network based on Partner's request

Context Brokerage



ISE brokers Customer's IT platforms to share data amongst themselves

Secure Any Corporate Application with Multifactor Auth



Workforce: Establish Trust

Verify User & Device Trust

Duo's Multi-Factor Authentication (MFA)

- Users authenticate in seconds one-tap approval
- Scalable service that can be deployed in hours
- Natively integrates with all apps

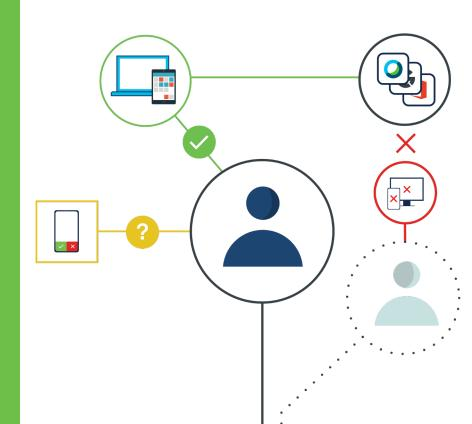
Device Trust

- Check devices for vulnerable software & security features
- Identify managed vs. unmanaged
- Notify users of out-of-date devices



Enforce Policies for Every App

- Custom security policies based on user & device trust. Examples:
 - Block users logging in from anonymous networks
 - Block access by unencrypted devices
- Integrates to protect every application

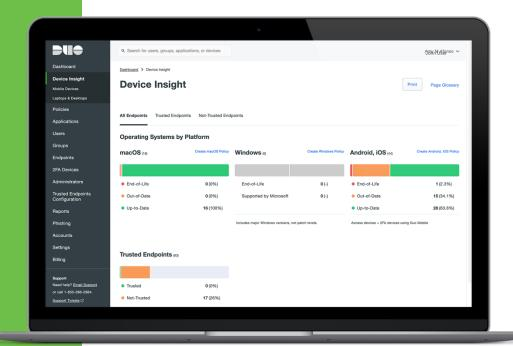


Workforce: Continuously Verify Trust

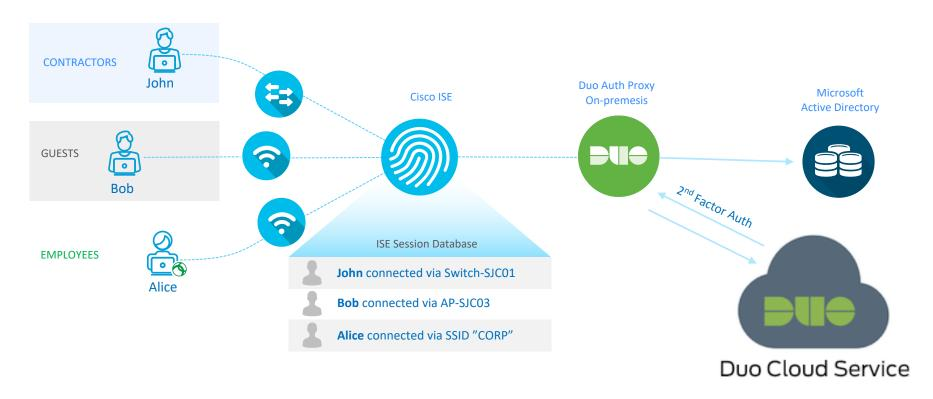
Monitor Risky Devices

Duo's Device Trust:

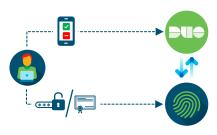
- At every login, Duo checks users' devices for security health & status
- Duo detects managed and unmanaged mobile & desktop devices
- Enforce device-based access policies to protect against vulnerable devices



ISE and Duo Integration for MFA

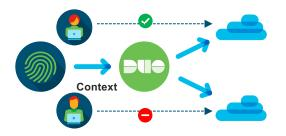


2FA for network access



Chain ISE RADIUS / Web authentications with 2nd factor authentication from Duo for secure network access.

Granular policies



Duo consumes contextual data from ISE to make better access control decisions

Zero Sign-on



Duo trusts ISE authorization to provide access to cloud applications without MFA

Step-up Authentication

	Common Services	Confidential Resources
ii	V	₹ 2FA
i	V	×

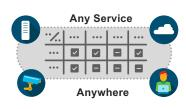
Specific network / application access is subject to additional screening

Duo Context to ISE



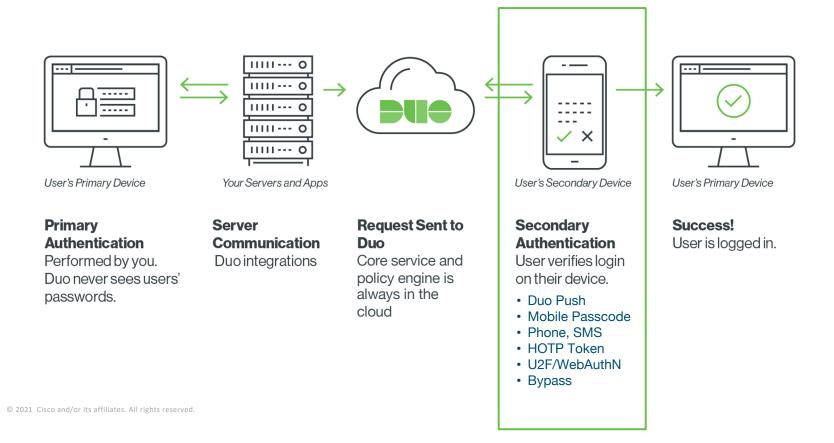
ISE receives endpoint telemetry from Duo

Consistent Access Policies




Network through Application, Group based policies

Duo never touches the primary authentication



Zero Trust Story



2FA is one of the easiest and most effective ways to immediately **reduce** security and compliance risk.

Job 1

Establish User Trust



Job 2

Establish Device Trust

Establish device trust





Job 3

Gain Visibility

Gain visibility into users, devices and workloads

Workforce



Workplace



Workload





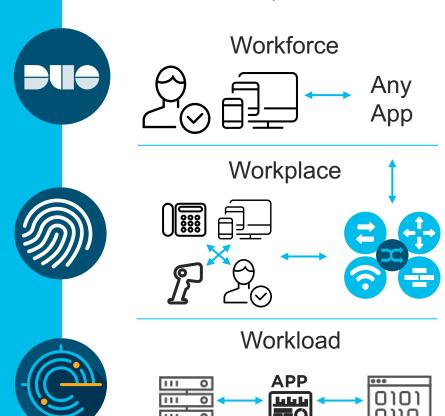




Customized policies based on workforce, workplace and workload

Job 4

Enforce Adaptive Access
Policies



Job 5 - Workforce

Grant workforce easier, safer access to specific work apps



Multi Cloud











onPrem











Custom

REST APIs

WEB SDK

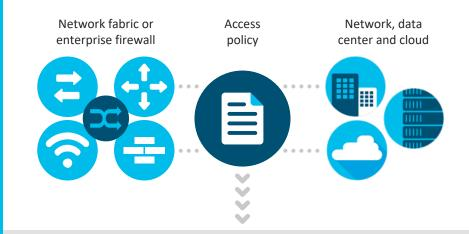
RADIUS

SAML

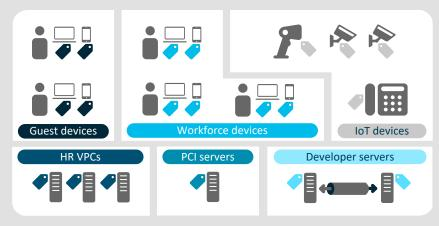
OIDC

Job 5 - Workplace

Grant secure access to the Network with Segmentation

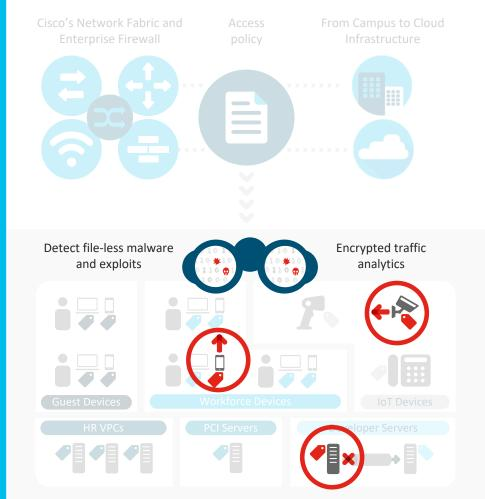


Reduced attack surface based on business intent; not network topology (e.g. VLANs)

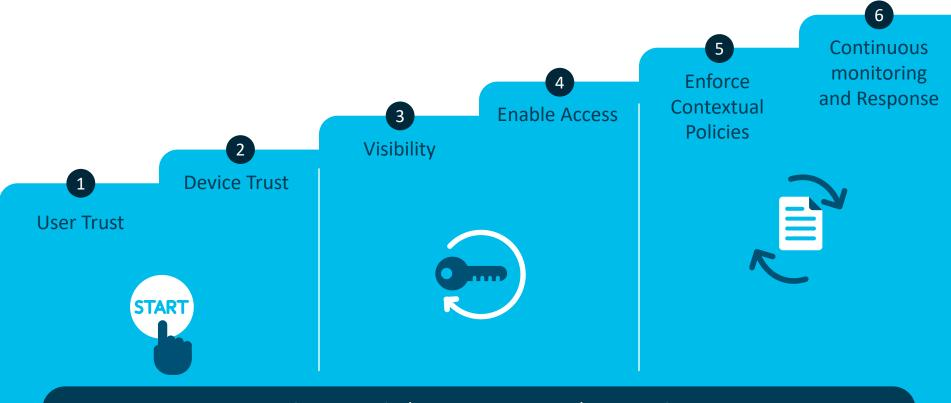


Job 6

Continuous Monitoring & Response



Cisco Trusted Access – Guided Progression



Using a practical Zero Trust approach to security



Key point: User ID is extremely important, but so is the trustworthiness of the endpoint.

.1|1.1|1. CISCO